

订购热线: 4008-898-798

# Anti-APBA2 antibody

**Cat. No.** ml261289

Package 25  $\mu$ l/100  $\mu$ l/200  $\mu$ l

**Storage** -20°C, pH7.4 PBS, 0.05% NaN3, 40% Glycerol

**Product overview** 

**Description** Anti-APBA2 rabbit polyclonal antibody

Applications ELISA, IHC

Immunogen Synthetic peptide of human APBA2

ReactivityHumanContent0.4 mg/mlHost speciesRabbit

Ig classImmunogen-specific rabbit IgGPurificationAntigen affinity purification

**Target information** 

Symbol APBA2

Full name amyloid beta (A4) precursor protein-binding, family A, member 2

**Synonyms** X11L; MINT2; LIN-10; HsT16821; X11-BETA; D15S1518E; MGC:14091

Swissprot Q99767

### **Target Background**

The protein encoded by this gene is a member of the X11 protein family. It is a neuronal adapter protein that interacts with the Alzheimer's disease amyloid precursor protein (APP). It stabilizes APP and inhibits production of proteolytic APP fragments including the A beta peptide that is deposited in the brains of Alzheimer's disease patients. This gene product is believed to be involved in signal transduction processes. It is also regarded as a putative vesicular trafficking protein in the brain that can form a complex with the potential to couple synaptic vesicle exocytosis to neuronal cell adhesion. Multiple transcript variants encoding different isoforms have been found for this gene.

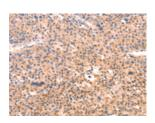


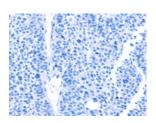
订购热线: 4008-898-798

### **Applications**

## **Immunohistochemistry**

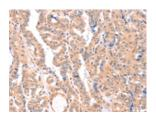
Predicted cell location: Cytoplasm Positive control: Human liver cancer Recommended dilution: 100-300

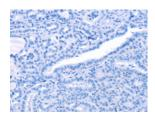




The image on the left is immunohistochemistry of paraffin-embedded Human liver cancer tissue using ml261289(APBA2 Antibody) at dilution 1/80, on the right is treated with synthetic peptide. (Original magnification: ×200)

Predicted cell location: Cytoplasm Positive control: Human thyroid cancer Recommended dilution: 100-300





The image on the left is immunohistochemistry of paraffin-embedded Human thyroid cancer tissue using ml261289(APBA2 Antibody) at dilution 1/80, on the right is treated with synthetic peptide. (Original magnification: ×200)

#### **ELISA**

Recommended dilution: 2000-5000

联系电话: 4008-898-798, 021-61725725

联系QQ: 2881505695, 2881505696

邮箱: mlbio\_cn@yeah.net 网址: www.mlbio.cn