

订购热线: 4008-898-798

Anti-FOXF1 antibody

Cat. No. ml160340

Package 25 μl/100 μl/200 μl

Storage -20°C, pH7.4 PBS, 0.05% NaN3, 40% Glycerol

Product overview

Description Anti-FOXF1 rabbit polyclonal antibody

Applications ELISA, IHC

Immunogen Synthetic peptide of human FOXF1

ReactivityHuman, MouseContent0.4 mg/mlHost speciesRabbit

Ig classImmunogen-specific rabbit IgGPurificationAntigen affinity purification

Target information

Symbol FOXF1

Full name forkhead box F1

Synonyms FKHL5; ACDMPV; FREAC1

Swissprot Q12946

Target Background

This gene belongs to the forkhead family of transcription factors which is characterized by a distinct forkhead domain. The specific function of this gene has not yet been determined; however, it may play a role in the regulation of pulmonary genes as well as embryonic development.



订购热线: 4008-898-798

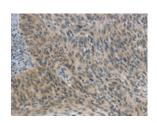
Applications

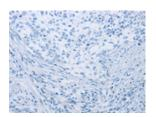
Immunohistochemistry

Predicted cell location: Nucleus

Positive control: Human cervical cancer

Recommended dilution: 25-100





The image on the left is immunohistochemistry of paraffin-embedded Human cervical cancer tissue using ml160340(FOXF1 Antibody) at dilution 1/25, on the right is treated with synthetic peptide. (Original magnification: ×200)

ELISA

Recommended dilution: 1000-2000

联系电话: 4008-898-798, 021-61725725

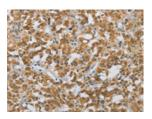
联系QQ: 2881505695, 2881505696

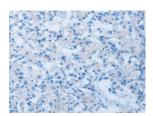
邮箱: mlbio_cn@yeah.net 网址: www.mlbio.cn

Predicted cell location: Nucleus

Positive control: Human thyroid cancer

Recommended dilution: 25-100





The image on the left is immunohistochemistry of paraffin-embedded Human thyroid cancer tissue using ml160340(FOXF1 Antibody) at dilution 1/25, on the right is treated with synthetic peptide. (Original magnification: ×200)