

订购热线: 4008-898-798

# Anti-CLDN8 antibody

**Cat. No.** ml160405

Package 25  $\mu$ l/100  $\mu$ l/200  $\mu$ l

**Storage** -20°C, pH7.4 PBS, 0.05% NaN3, 40% Glycerol

**Product overview** 

**Description** Anti-CLDN8 rabbit polyclonal antibody

Applications ELISA, IHC

Immunogen Synthetic peptide of human CLDN8

ReactivityHumanContent0.6 mg/mlHost speciesRabbit

Ig classImmunogen-specific rabbit IgGPurificationAntigen affinity purification

**Target information** 

Symbol CLDN8
Full name claudin 8

**Synonyms** 

Swissprot P56748

### **Target Background**

This gene encodes a member of the claudin family. Claudins are integral membrane proteins and components of tight junction strands. Tight junction strands serve as a physical barrier to prevent solutes and water from passing freely through the paracellular space between epithelial or endothelial cell sheets, and also play critical roles in maintaining cell polarity and signal transductions. This protein plays important roles in the paracellular cation barrier of the distal renal tubule, and in the paracellular barrier to prevent sodium back-leakage in distal colon. Differential expression of this gene has been observed in colorectal carcinoma and renal cell tumors, and along with claudin-7, is an immunohistochemical marker for the differential diagnosis of chromophobe renal cell carcinoma and renal oncocytoma.

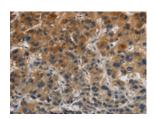


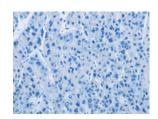
订购热线: 4008-898-798

### **Applications**

## **Immunohistochemistry**

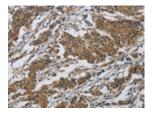
Predicted cell location: Cytoplasm Positive control: Human liver cancer Recommended dilution: 50-200

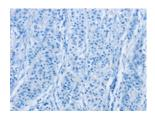




The image on the left is immunohistochemistry of paraffin-embedded Human liver cancer tissue using ml160405(CLDN8 Antibody) at dilution 1/50, on the right is treated with synthetic peptide. (Original magnification: ×200)

Predicted cell location: Cytoplasm Positive control: Human gastric cancer Recommended dilution: 50-200





The image on the left is immunohistochemistry of paraffin-embedded Human gastric cancer tissue using ml160405(CLDN8 Antibody) at dilution 1/50, on the right is treated with synthetic peptide. (Original magnification: ×200)

#### **ELISA**

Recommended dilution: 2000-5000

联系电话: 4008-898-798, 021-61725725

联系QQ: 2881505695, 2881505696

邮箱: mlbio\_cn@yeah.net 网址: www.mlbio.cn