

订购热线: 4008-898-798

Anti-MYLK3 antibody

Cat. No. ml221832

Package 25 μ l/100 μ l/200 μ l

Storage -20°C, pH7.4 PBS, 0.05% NaN3, 40% Glycerol

Product overview

Description Anti-MYLK3 rabbit polyclonal antibody

Applications ELISA, IHC

Immunogen Fusion protein of human MYLK3

Reactivity Human, Mouse, Rat

Content0.2 mg/mlHost speciesRabbit

Ig classImmunogen-specific rabbit IgGPurificationAntigen affinity purification

Target information

Symbol MYLK3

Full namemyosin light chain kinase 3SynonymsMLCK; MLCK2; caMLCK

Swissprot Q32MK0

Target Background

YLK3 (Myosin light chain kinase 3) is a 795 amino acid cardiac-specific protein that contains one protein kinase domain and belongs to the protein kinase superfamily. Like other MYLK kinases, MYLK3 is thought to play a role in smooth muscle contraction, specifically using magnesium as a cofactor to catalyze the ATP-dependent phosphorylation of Myosin light chain proteins. Additionally, MYLK3 may regulate sarcomere assembly in heart tissue, possibly mediating proper heart function.



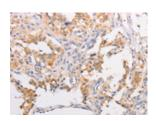
订购热线: 4008-898-798

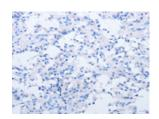
Applications

Immunohistochemistry

Predicted cell location: Cytoplasm Positive control: Human thyroid cancer

Recommended dilution: 25-100

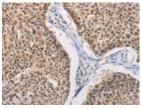


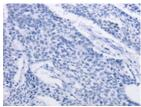


The image on the left is immunohistochemistry of paraffin-embedded Human thyroid cancer tissue using ml221832(MYLK3 Antibody) at dilution 1/30, on the right is treated with fusion protein. (Original magnification: ×200)

Positive control: Human lung cancer Recommended dilution: 25-100

Predicted cell location: Cytoplasm





The image on the left is immunohistochemistry of paraffin-embedded Human lung cancer tissue using ml221832(MYLK3 Antibody) at dilution 1/30, on the right is treated with fusion protein. (Original magnification: ×200)

ELISA

Recommended dilution: 2000-5000

联系电话: 4008-898-798, 021-61725725

联系QQ: 2881505695, 2881505696

邮箱: mlbio_cn@yeah.net 网址: www.mlbio.cn