

订购热线: 4008-898-798

Anti-DLL4 antibody

Cat. No. ml222239

Package 25 μl/100 μl/200 μl

Storage -20°C, pH7.4 PBS, 0.05% NaN3, 40% Glycerol

Product overview

Description Anti-DLL4 rabbit polyclonal antibody

Applications ELISA, IHC

Immunogen Fusion protein of human DLL4

ReactivityHuman, MouseContent0.6 mg/mlHost speciesRabbit

Ig classImmunogen-specific rabbit IgGPurificationAntigen affinity purification

Target information

Symbol DLL4

Full name delta-like 4 (Drosophila)

Synonymshdelta2SwissprotQ9NR61

Target Background

This gene is a homolog of the Drosophila delta gene. The delta gene family encodes Notch ligands that are characterized by a DSL domain, EGF repeats, and a transmembrane domain.

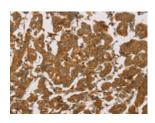


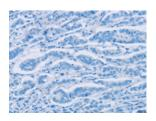
订购热线: 4008-898-798

Applications

Immunohistochemistry

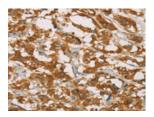
Predicted cell location: Cytoplasm Positive control: Human breast cancer Recommended dilution: 100-300

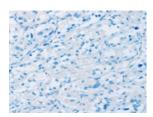




The image on the left is immunohistochemistry of paraffin-embedded Human breast cancer tissue using ml222239(DLL4 Antibody) at dilution 1/50, on the right is treated with fusion protein. (Original magnification: ×200)

Predicted cell location: Cytoplasm Positive control: Human thyroid cancer Recommended dilution: 100-300





The image on the left is immunohistochemistry of paraffin-embedded Human thyroid cancer tissue using ml222239(DLL4 Antibody) at dilution 1/50, on the right is treated with fusion protein. (Original magnification: ×200)

ELISA

Recommended dilution: 2000-10000

联系电话: 4008-898-798, 021-61725725

联系QQ: 2881505695, 2881505696

邮箱: mlbio_cn@yeah.net 网址: www.mlbio.cn