

订购热线: 4008-898-798

Anti-RNF11 antibody

Cat. No. ml223041

Package 25 μl/100 μl/200 μl

Storage -20°C, pH7.4 PBS, 0.05% NaN3, 40% Glycerol

Product overview

Description Anti-RNF11 rabbit polyclonal antibody

Applications ELISA, IHC

Immunogen Fusion protein of human RNF11

ReactivityHuman, MouseContent0.5 mg/mlHost speciesRabbit

Ig classImmunogen-specific rabbit IgGPurificationAntigen affinity purification

Target information

Symbol RNF11

Full namering finger protein 11SynonymsCGI-123; SID1669

Swissprot Q9Y3C5

Target Background

The protein encoded by this gene contains a RING-H2 finger motif, which is known to be important for protein-protein interactions. The expression of this gene has been shown to be induced by mutant RET proteins (MEN2A/MEN2B). The germline mutations in RET gene are known to be responsible for the development of multiple endocrine neoplasia (MEN).




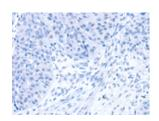
订购热线: 4008-898-798

Applications

Immunohistochemistry

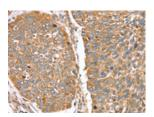
Predicted cell location: Cytoplasm Positive control: Human breast cancer Recommended dilution: 25-100

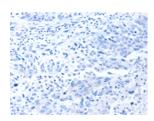




The image on the left is immunohistochemistry of paraffin-embedded Human breast cancer tissue using ml223041(RNF11 Antibody) at dilution 1/40, on the right is treated with fusion protein. (Original magnification: ×200)

Predicted cell location: Cytoplasm Positive control: Human lung cancer Recommended dilution: 25-100





The image on the left is immunohistochemistry of paraffin-embedded Human lung cancer tissue using ml223041(RNF11 Antibody) at dilution 1/40, on the right is treated with fusion protein. (Original magnification: ×200)

ELISA

Recommended dilution: 2000-5000

联系电话: 4008-898-798, 021-61725725

联系QQ: 2881505695, 2881505696

邮箱: mlbio_cn@yeah.net 网址: www.mlbio.cn