

Anti-INPP5K antibody

 Cat. No.
 ml225888

 Package
 25 μl/100 μl/200 μl

 Storage
 -20°C, pH7.4 PBS, 0.05% NaN3, 40% Glycerol

Product overview	
Description	Anti-INPP5K rabbit polyclonal antibody
Applications	ELISA, IHC
Immunogen	Fusion protein of human INPP5K
Reactivity	Human
Content	1.56 mg/ml
Host species	Rabbit
lg class	Immunogen-specific rabbit IgG
Purification	Antigen affinity purification
Target information	
Symbol	INPP5K
Full name	inositol polyphosphate-5-phosphatase K

PPS; SKIP; MDCCAID

Q9BT40

30000

Target Background

Synonyms Swissprot

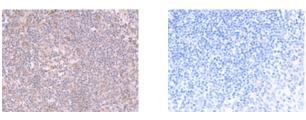
This gene encodes a protein with 5-phosphatase activity toward polyphosphate inositol. The protein localizes to the cytosol in regions lacking actin stress fibers. It is thought that this protein may negatively regulate the actin cytoskeleton. Alternatively spliced transcript variants encoding different isoforms have been identified.



订购热线: 4008-898-798

Applications Immunohistochemistry

Predicted cell location: Cytoplasm or Nucleus Positive control: Human tonsil Recommended dilution: 50-300

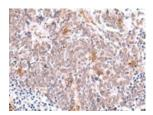


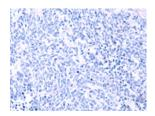
The image on the left is immunohistochemistry of paraffin-embedded Human tonsil tissue using ml225888(INPP5K Antibody) at dilution 1/90, on the right is treated with fusion protein. (Original magnification: ×200)

ELISA

Recommended dilution: 5000-10000

Predicted cell location: Cytoplasm or Nucleus Positive control: Human lung cancer Recommended dilution: 50-300





The image on the left is immunohistochemistry of paraffin-embedded Human lung cancer tissue using ml225888(INPP5K Antibody) at dilution 1/90, on the right is treated with fusion protein. (Original magnification: ×200)

- 联系电话: 4008-898-798, 021-61725725
- 联系QQ: 2881505695,2881505696、
- 邮箱: mlbio_cn@yeah.net 网址: www.mlbio.cn