

Anti-BGLAP antibody

Cat. No.	ml260129
Package	25 μl/100 μl/200 μl
Storage	-20°C, pH7.4 PBS, 0.05% NaN3, 40% Glycerol

Product overview	
Description	Anti-BGLAP rabbit polyclonal antibody
Applications	ELISA, IHC
Immunogen	Synthetic peptide of human BGLAP
Reactivity	Human
Content	0.4 mg/ml
Host species	Rabbit
lg class	Immunogen-specific rabbit IgG
Purification	Antigen affinity purification
Target information	
Symbol	BGLAP

	BGLAP
	bone gamma-carboxyglutamate (gla) protein
	OC; BGP; OCN
	P02818
nd	oduce

Target Background

Full name

Synonyms

Swissprot

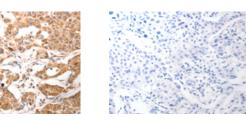
This gene belongs to the osteocalcin/matrix Gla protein family. The protein is a part of the bone protein. It binds strongly to apatite and calcium.BGLAP obtain peak expression at the day of 21 during osteogenesis.



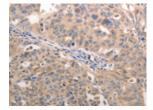
订购热线: 4008-898-798

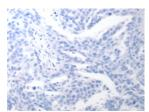
Applications Immunohistochemistry

Predicted cell location: Cytoplasm Positive control: Human ovarian cancer Recommended dilution: 50-200



Predicted cell location: Cytoplasm Positive control: Human lung cancer Recommended dilution: 50-200





The image on the left is immunohistochemistry of paraffin-embedded Human ovarian cancer tissue using ml260129(BGLAP Antibody) at dilution 1/60, on the right is treated with synthetic peptide. (Original magnification: ×200)

The image on the left is immunohistochemistry of paraffin-embedded Human lung cancer tissue using ml260129(BGLAP Antibody) at dilution 1/60, on the right is treated with synthetic peptide. (Original magnification: ×200)

ELISA

Recommended dilution: 1000-5000

- 联系电话: 4008-898-798, 021-61725725
- 联系QQ: 2881505695,2881505696、
- 邮箱: mlbio_cn@yeah.net 网址: www.mlbio.cn