

订购热线: 4008-898-798

Anti-AKT3 antibody

Cat. No. ml261252

Package 25 μl/100 μl/200 μl

Storage -20°C, pH7.4 PBS, 0.05% NaN3, 40% Glycerol

Product overview

Description Anti-AKT3 rabbit polyclonal antibody

Applications ELISA, IHC

Immunogen Synthetic peptide of human AKT3

Reactivity Human, Mouse, Rat

Content 0.4 mg/ml Host species Rabbit

Ig classImmunogen-specific rabbit IgGPurificationAntigen affinity purification

Target information

Symbol AKT3

Full name v-akt murine thymoma viral oncogene homolog 3 (protein kinase B, gamma)

Synonyms MPPH; PKBG; PRKBG; STK-2; PKB-GAMMA; RAC-gamma; RAC-PK-gamma

Swissprot Q9Y243

Target Background

The protein encoded by this gene is a member of the AKT, also called PKB, serine/threonine protein kinase family. AKT kinases are known to be regulators of cell signaling in response to insulin and growth factors. They are involved in a wide variety of biological processes including cell proliferation, differentiation, apoptosis, tumorigenesis, as well as glycogen synthesis and glucose uptake. This kinase has been shown to be stimulated by platelet-derived growth factor (PDGF), insulin, and insulin-like growth factor 1 (IGF1). Alternatively splice transcript variants encoding distinct isoforms have been described




订购热线: 4008-898-798

Applications

Immunohistochemistry

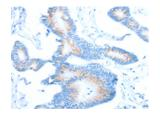
Predicted cell location: Cytoplasm Positive control: Human brain Recommended dilution: 25-100

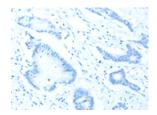




The image on the left is immunohistochemistry of paraffin-embedded Human brain tissue using ml261252(AKT3 Antibody) at dilution 1/40, on the right is treated with synthetic peptide. (Original magnification: ×200)

Predicted cell location: Cytoplasm Positive control: Human colon cancer Recommended dilution: 25-100





The image on the left is immunohistochemistry of paraffin-embedded Human colon cancer tissue using ml261252(AKT3 Antibody) at dilution 1/40, on the right is treated with synthetic peptide. (Original magnification: ×200)

ELISA

Recommended dilution: 1000-5000

联系电话: 4008-898-798, 021-61725725

联系QQ: 2881505695, 2881505696

邮箱: mlbio_cn@yeah.net 网址: www.mlbio.cn