

订购热线: 4008-898-798

Anti-RNF138 antibody

Cat. No. ml263558

Package 25 μl/100 μl/200 μl

Storage -20°C, pH7.4 PBS, 0.05% NaN3, 40% Glycerol

Product overview

Description Anti-RNF138 rabbit polyclonal antibody

Applications ELISA, IHC

Immunogen Synthetic peptide of human RNF138

Reactivity Human, Mouse, Rat

Content0.7 mg/mlHost speciesRabbit

Ig classImmunogen-specific rabbit IgGPurificationAntigen affinity purification

Target information

Symbol RNF138

Full name ring finger protein 138

Synonyms NARF; HSD-4; STRIN; hNARF

Swissprot Q8WVD3

Target Background

The protein encoded by this gene contains a RING finger, a motif present in a variety of functionally distinct proteins and known to be involved in protein-DNA and protein-protein interactions. Alternatively spliced transcript variants encoding distinct isoforms have been observed.



订购热线: 4008-898-798

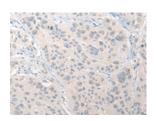
Applications

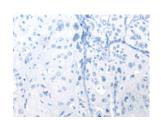
Immunohistochemistry

Predicted cell location: Cytoplasm

Positive control: Human esophagus cancer

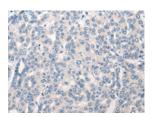
Recommended dilution: 10-50

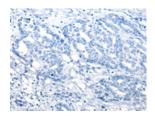




The image on the left is immunohistochemistry of paraffin-embedded Human esophagus cancer tissue using ml263558(RNF138 Antibody) at dilution 1/20, on the right is treated with synthetic peptide. (Original magnification: ×200)

Predicted cell location: Cytoplasm Positive control: Human liver cancer Recommended dilution: 10-50





The image on the left is immunohistochemistry of paraffin-embedded Human liver cancer tissue using ml263558(RNF138 Antibody) at dilution 1/20, on the right is treated with synthetic peptide. (Original magnification: ×200)

ELISA

Recommended dilution: 5000-10000

联系电话: 4008-898-798, 021-61725725

联系QQ: 2881505695, 2881505696

邮箱: mlbio_cn@yeah.net 网址: www.mlbio.cn