

Anti-FAM198A antibody

 Cat. No.
 ml263559

 Package
 25 μl/100 μl/200 μl

 Storage
 -20°C, pH7.4 PBS, 0.05% NaN3, 40% Glycerol

Product overview	
Description	Anti-FAM198A rabbit polyclonal antibody
Applications	ELISA, IHC
Immunogen	Synthetic peptide of human FAM198A
Reactivity	Human, Mouse
Content	1.08 mg/ml 🥂
Host species	Rabbit
lg class	Immunogen-specific rabbit IgG
Purification	Antigen affinity purification
Target information	
Symbol	FAM198A
Full name	family with sequence similarity 198 member A

3000e

FAM198A family with sequence similarity 198 member A C3orf41 Q9UFP1

Target Background

Synonyms

Swissprot

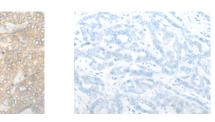
Note: LOC26172 (GeneID: 26172) was previously annotated as C3orf41, and a chimeric/readthrough mRNA that contained part of this gene, GeneID: 729085 and GeneID: 26172 was associated with the locus. The two genes are now represented by separate entries, LOC26172 (GeneID: 26172) and C3orf41 (GeneID: 729085).



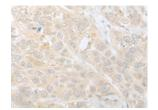
Applications

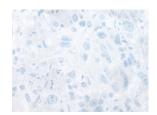
Immunohistochemistry

Predicted cell location: Cytoplasm Positive control: Human liver cancer Recommended dilution: 25-100



Predicted cell location: Cytoplasm Positive control: Human esophagus cancer Recommended dilution: 25-100





The image on the left is immunohistochemistry of paraffin-embedded Human liver cancer tissue using ml263559(FAM198A Antibody) at dilution 1/25, on the right is treated with synthetic peptide. (Original magnification: ×200)

The image on the left is immunohistochemistry of paraffin-embedded Human esophagus cancer tissue using ml263559(FAM198A Antibody) at dilution 1/25, on the right is treated with synthetic peptide. (Original magnification: ×200)

ELISA

Recommended dilution: 5000-10000

- 联系电话: 4008-898-798, 021-61725725
- 联系QQ: 2881505695,2881505696、
- 邮箱: mlbio_cn@yeah.net 网址: www.mlbio.cn