

订购热线: 4008-898-798

# Anti-GP6 antibody

**Cat. No.** ml264003

Package 25  $\mu$ l/100  $\mu$ l/200  $\mu$ l

**Storage** -20°C, pH7.4 PBS, 0.05% NaN3, 40% Glycerol

**Product overview** 

**Description** Anti-GP6 rabbit polyclonal antibody

**Applications** ELISA, IHC

**Immunogen** Synthetic peptide of human GP6

ReactivityHumanContent1.14 mg/mlHost speciesRabbit

Ig classImmunogen-specific rabbit IgGPurificationAntigen affinity purification

**Target information** 

Symbol GP6

Full nameglycoprotein VI plateletSynonymsGPIV; GPVI; BDPLT11

Swissprot Q9HCN6

## **Target Background**

This gene encodes a platelet membrane glycoprotein of the immunoglobulin superfamily. The encoded protein is a receptor for collagen and plays a critical role in collagen-induced platelet aggregation and thrombus formation. The encoded protein forms a complex with the Fc receptor gamma-chain that initiates the platelet activation signaling cascade upon collagen binding. Mutations in this gene are a cause of platelet-type bleeding disorder-11 (BDPLT11). Alternatively spliced transcript variants encoding multiple isoforms have been observed for this gene.




订购热线: 4008-898-798

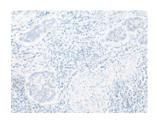
## **Applications**

#### **Immunohistochemistry**

Predicted cell location: Cell membrane Positive control: Human esophagus cancer


Recommended dilution: 40-200





The image on the left is immunohistochemistry of paraffin-embedded Human esophagus cancer tissue using ml264003(GP6 Antibody) at dilution 1/40, on the right is treated with synthetic peptide. (Original magnification: ×200)

Predicted cell location: Cell membrane Positive control: Human liver cancer Recommended dilution: 40-200





The image on the left is immunohistochemistry of paraffin-embedded Human liver cancer tissue using ml264003(GP6 Antibody) at dilution 1/40, on the right is treated with synthetic peptide. (Original magnification: ×200)

#### **ELISA**

Recommended dilution: 5000-10000

联系电话: 4008-898-798, 021-61725725

联系QQ: 2881505695, 2881505696

邮箱: mlbio\_cn@yeah.net 网址: www.mlbio.cn