

订购热线: 4008-898-798

Anti-KBTBD11 antibody

Cat. No. ml264320

Package $25 \mu l / 100 \mu l / 200 \mu l$

Storage -20°C, pH7.4 PBS, 0.05% NaN3, 40% Glycerol

Product overview

Description Anti-KBTBD11 rabbit polyclonal antibody

Applications ELISA, IHC

Immunogen Synthetic peptide of human KBTBD11

Reactivity Human, Mouse 0.96 mg/ml Content **Host species** Rabbit

Ig class Immunogen-specific rabbit IgG **Purification** Antigen affinity purification

Target information

Symbol KBTBD11

Full name kelch repeat and BTB domain containing 11

Synonyms KLHDC7C rarget Background
The function of this protein remains unknown. **Swissprot** O94819

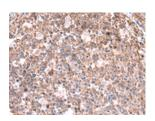



订购热线: 4008-898-798

Applications

Immunohistochemistry

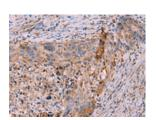
Predicted cell location: Cytoplasm Positive control: Human tonsil Recommended dilution: 30-150

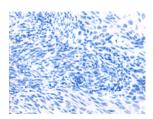




The image on the left is immunohistochemistry of paraffin-embedded Human tonsil tissue using ml264320(KBTBD11 Antibody) at dilution 1/35, on the right is treated with synthetic peptide. (Original magnification: ×200)

Predicted cell location: Cytoplasm Positive control: Human cervical cancer Recommended dilution: 30-150





The image on the left is immunohistochemistry of paraffin-embedded Human cervical cancer tissue using ml264320(KBTBD11 Antibody) at dilution 1/35, on the right is treated with synthetic peptide. (Original magnification: ×200)

ELISA

Recommended dilution: 5000-10000

联系电话: 4008-898-798, 021-61725725

联系QQ: 2881505695, 2881505696

邮箱: mlbio_cn@yeah.net 网址: www.mlbio.cn