

订购热线: 4008-898-798

Anti-EDIL3 antibody

Cat. No. ml122273

Package 25 μl/100 μl/200 μl

Storage -20°C, pH7.4 PBS, 0.05% NaN3, 40% Glycerol

Product overview

Description Anti-EDIL3 rabbit polyclonal antibody

Applications ELISA, WB, IHC

Immunogen Fusion protein of human EDIL3

ReactivityHuman, MouseContent0.5 mg/mlHost speciesRabbit

Ig classImmunogen-specific rabbit IgGPurificationAntigen affinity purification

Target information

Symbol EDIL3

Full name EGF-like repeats and discoidin I-like domains 3

Synonyms DEL1 Swissprot O43854

Target Background

The protein encoded by this gene is an integrin ligand. It plays an important role in mediating angiogenesis and may be important in vessel wall remodeling and development. It also influences endothelial cell behavior.



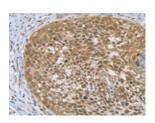
订购热线: 4008-898-798

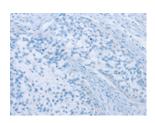
Applications

Immunohistochemistry


Predicted cell location: Cytoplasm and Nucleus Positive control: Human cervical cancer

Recommended dilution: 25-100





The image on the left is immunohistochemistry of paraffin-embedded Human cervical cancer tissue using ml122273(EDIL3 Antibody) at dilution 1/20, on the right is treated with fusion protein. (Original magnification: ×200)



Predicted band size:54 kDa

Positive control:Human kidney cancer tissue

Recommended dilution: 200-1000

Lysate: 40 µg

Lane: Human kidney cancer tissue

on duce Primary antibody: ml122273(EDIL3 Antibody) at dilution 1/250

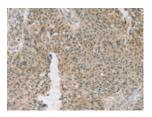
Secondary antibody: Goat anti rabbit IgG at 1/8000 dilution

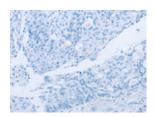
Exposure time: 2 minutes

Predicted cell location: Cytoplasm and Nucleus

Positive control: Human ovarian cancer

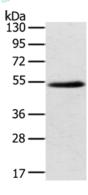
Recommended dilution: 25-100





The image on the left is immunohistochemistry of paraffin-embedded Human ovarian cancer tissue using ml122273(EDIL3 Antibody) at dilution 1/20, on the right is treated with fusion protein. (Original magnification: ×200)

Gel: 8%SDS-PAGE



ELISA

Recommended dilution: 1000-2000

联系电话: 4008-898-798, 021-61725725

联系QQ: 2881505695, 2881505696

邮箱: mlbio cn@yeah.net

网址: www.mlbio.cn