

订购热线: 4008-898-798

Anti-RPS6KA1 antibody

Cat. No. ml123064

Package 25 μl/100 μl/200 μl

Storage -20°C, pH7.4 PBS, 0.05% NaN3, 40% Glycerol

Product overview

Description Anti-RPS6KA1 rabbit polyclonal antibody

Applications ELISA, WB, IHC

Immunogen Fusion protein of human RPS6KA1

Reactivity Human, Mouse, Rat

Content0.4 mg/mlHost speciesRabbit

Ig classImmunogen-specific rabbit IgGPurificationAntigen affinity purification

Target information

Symbol RPS6KA1

Full name ribosomal protein S6 kinase, 90kDa, polypeptide 1

Synonyms RSK; HU-1; RSK1; MAPKAPK1A

Swissprot Q15418

Target Background

This gene encodes a member of the RSK (ribosomal S6 kinase) family of serine/threonine kinases. This kinase contains 2 nonidentical kinase catalytic domains and phosphorylates various substrates, including members of the mitogen-activated kinase (MAPK) signalling pathway. The activity of this protein has been implicated in controlling cell growth and differentiation. Alternate transcriptional splice variants, encoding different isoforms, have been characterized.

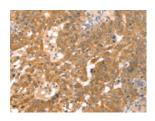


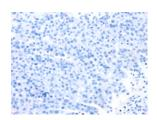
订购热线: 4008-898-798

Applications

Immunohistochemistry

Predicted cell location: Cytoplasm Positive control: Human breast cancer Recommended dilution: 25-100





The image on the left is immunohistochemistry of paraffin-embedded Human breast cancer tissue using ml123064(RPS6KA1 Antibody) at dilution 1/30, on the right is treated with fusion protein. (Original magnification: ×200)

Western blotting

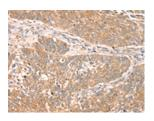
Predicted band size:83 kDa Positive control:K562 cells Recommended dilution: 500-2000

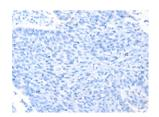
Gel: 6%SDS-PAGE Lysate: 40 µg Lane: K562 cells Primary antibody: ml123064(RPS6KA1 Antibody) at dilution 1/400

1/4L Secondary antibody: Goat anti rabbit IgG at 1/8000 dilution

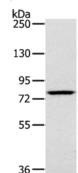
Exposure time: 5 seconds

Predicted cell location: Cytoplasm Positive control: Human lung cancer Recommended dilution: 25-100





The image on the left is immunohistochemistry of paraffin-embedded Human lung cancer tissue using ml123064(RPS6KA1 Antibody) at dilution 1/30, on the right is treated with fusion protein. (Original magnification: ×200)



ELISA

Recommended dilution: 2000-5000

联系电话: 4008-898-798, 021-61725725

联系QQ: 2881505695, 2881505696

邮箱: mlbio cn@yeah.net

网址: www.mlbio.cn