

订购热线: 4008-898-798

# Anti-ALDH3A2 antibody

**Cat. No.** ml123491

**Package** 25 μl/100 μl/200 μl

**Storage** -20°C, pH7.4 PBS, 0.05% NaN3, 40% Glycerol

**Product overview** 

**Description** Anti-ALDH3A2 rabbit polyclonal antibody

Applications ELISA, WB, IHC

Immunogen Fusion protein of human ALDH3A2

ReactivityHumanContent0.2 mg/mlHost speciesRabbit

Ig classImmunogen-specific rabbit IgGPurificationAntigen affinity purification

**Target information** 

Symbol ALDH3A2

Full name aldehyde dehydrogenase 3 family, member A2

Synonyms SLS; FALDH; ALDH10

Swissprot P51648

#### **Target Background**

Aldehyde dehydrogenase isozymes are thought to play a major role in the detoxification of aldehydes generated by alcohol metabolism and lipid peroxidation. This gene product catalyzes the oxidation of long-chain aliphatic aldehydes to fatty acid. Mutations in the gene cause Sjogren-Larsson syndrome. Alternatively spliced transcript variants encoding different isoforms have been found for this gene.



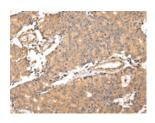
订购热线: 4008-898-798

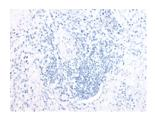
### **Applications**

## **Immunohistochemistry**

Predicted cell location: Cytoplasm Positive control: Human prostate cancer

Recommended dilution: 25-100





The image on the left is immunohistochemistry of paraffin-embedded Human prostate cancer tissue using ml123491(ALDH3A2 Antibody) at dilution 1/20, on the right is treated with fusion protein. (Original magnification: ×200)

## Western blotting

Predicted band size:55 kDa

Positive control:Human normal liver and fetal liver tissue

Recommended dilution: 500-2000

Gel: 6%SDS-PAGE

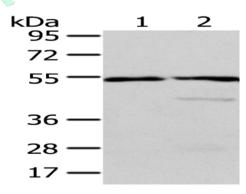
Lysate: 40 µg

Lane 1-2: Human normal liver and fetal liver tissue

Primary antibody: ml123491(ALDH3A2 Antibody) at dilution 1/250

on on one Secondary antibody: Goat anti rabbit IgG at 1/8000 dilution

Exposure time: 10 seconds



#### **ELISA**

Recommended dilution: 2000-5000

联系电话: 4008-898-798, 021-61725725

联系QQ: 2881505695, 2881505696

邮箱: mlbio cn@yeah.net

网址: www.mlbio.cn