

Anti-CATSPER3 antibody

Cat. No. ml122040 Package 25 µl/100 µl/200 µl -20°C, pH7.4 PBS, 0.05% NaN3, 40% Glycerol Storage

Anti-CATSPER3 rabbit polyclonal antibody
ELISA, IHC
Fusion protein of human CATSPER3
Human
0.6 mg/ml
Rabbit
Immunogen-specific rabbit IgG
Antigen affinity purification
CATSPER3
cation channel, sperm associated 3

cation channel sperm associated CACRC Q86XQ3

Target Background

Synonyms

Swissprot

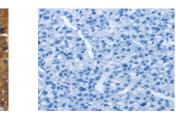
CatSper3, is a protein which in humans is encoded by the CATSPER3 gene. CatSper3 is a member of thecation channels of sperm family of proteins. The four proteins in this family together form a Ca2+-permeant ion channel specific essential for the correct function of sperm cells. Voltage-gated calcium channel that plays a central role in calcium-dependent physiological responses essential for successful fertilization, such as sperm hyperactivation, acrosome reaction and chemotaxis towards the oocyte.



订购热线: 4008-898-798

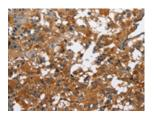
Applications Immunohistochemistry

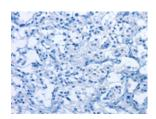
Predicted cell location: Cytoplasm Positive control: Human liver cancer Recommended dilution: 100-300



The image on the left is immunohistochemistry of paraffin-embedded Human liver cancer tissue using ml122040(CATSPER3 Antibody) at dilution 1/60, on the right is treated with fusion protein. (Original magnification: ×200)

Predicted cell location: Cytoplasm Positive control: Human thyroid cancer Recommended dilution: 100-300





The image on the left is immunohistochemistry of paraffin-embedded Human thyroid cancer tissue using ml122040(CATSPER3 Antibody) at dilution 1/60, on the right is treated with fusion protein. (Original magnification: ×200)

ELISA

Recommended dilution: 2000-10000

联系电话: 4008-898-798, 021-61725725

联系QQ: 2881505695,2881505696、

邮箱: mlbio_cn@yeah.net 网址: www.mlbio.cn