

订购热线: 4008-898-798

Anti-UBA1 antibody

Cat. No. ml162442

Package 25 μl/100 μl/200 μl

Storage -20°C, pH7.4 PBS, 0.05% NaN3, 40% Glycerol

Product overview

Description Anti-UBA1 rabbit polyclonal antibody

Applications ELISA, WB, IHC

Immunogen Synthetic peptide of human UBA1

Reactivity Human, Mouse, Rat

Content0.8 mg/mlHost speciesRabbit

Ig classImmunogen-specific rabbit IgGPurificationAntigen affinity purification

Target information

Symbol UBA1

Full name ubiquitin-like modifier activating enzyme 1

Synonyms A1S9; A1ST; GXP1; UBE1; A1S9T; AMCX1; POC20; SMAX2; UBA1A; UBE1X; CFAP124

Swissprot P22314

Target Background

The protein encoded by this gene catalyzes the first step in ubiquitin conjugation to mark cellular proteins for degradation. This gene complements an X-linked mouse temperature-sensitive defect in DNA synthesis, and thus may function in DNA repair. It is part of a gene cluster on chromosome Xp11.23. Alternatively spliced transcript variants that encode the same protein have been described.

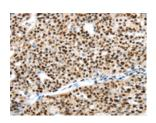



订购热线: 4008-898-798

Applications

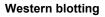
Immunohistochemistry

Predicted cell location: Nucleus Positive control: Human breast cancer Recommended dilution: 30-150





The image on the left is immunohistochemistry of paraffin-embedded Human breast cancer tissue using ml162442(UBA1 Antibody) at dilution 1/40, on the right is treated with synthetic peptide. (Original magnification: ×200)



Predicted band size:118 kDa Positive control:HepG2 cell lysate Recommended dilution: 500-2000

Gel: 6%SDS-PAGE

Lysate: 40 µg

Lane: HepG2 cell lysate

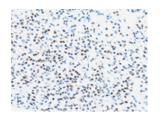
elisakii produce Primary antibody: ml162442(UBA1 Antibody) at dilution 1/400 Secondary antibody: Goat anti rabbit IgG at 1/8000 dilution

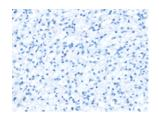
Exposure time: 10 seconds

Predicted cell location: Nucleus

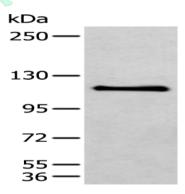
Positive control: Human prostate cancer

Recommended dilution: 30-150





The image on the left is immunohistochemistry of paraffin-embedded Human prostate cancer tissue using ml162442(UBA1 Antibody) at dilution 1/40, on the right is treated with synthetic peptide. (Original magnification: ×200)



ELISA

Recommended dilution: 5000-10000

联系电话: 4008-898-798, 021-61725725

联系QQ: 2881505695, 2881505696

邮箱: mlbio cn@yeah.net

网址: www.mlbio.cn