

订购热线: 4008-898-798

# Anti-SLC18A2 antibody

**Cat. No.** ml151149

**Package** 25 μl/100 μl/200 μl

**Storage** -20°C, pH7.4 PBS, 0.05% NaN3, 40% Glycerol

**Product overview** 

**Description** Anti-SLC18A2 rabbit polyclonal antibody

Applications ELISA, WB, IHC

Immunogen Synthetic peptide of human SLC18A2

Reactivity Human, Mouse, Rat

Content0.1 mg/mlHost speciesRabbit

Ig classImmunogen-specific rabbit IgGPurificationAntigen affinity purification

**Target information** 

Symbol SLC18A2

Full name solute carrier family 18 (vesicular monoamine), member 2

**Synonyms** SVAT, SVMT, VAT2, VMAT2

Swissprot Q05940

#### **Target Background**

The vesicular monoamine transporter acts to accumulate cytosolic monoamines into synaptic vesicles, using the proton gradient maintained across the synaptic vesicular membrane. Its proper function is essential to the correct activity of the monoaminergic systems that have been implicated in several human neuropsychiatric disorders. The transporter is a site of action of important drugs, including reserpine and tetrabenazine.

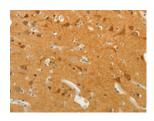


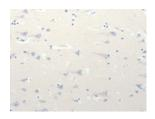
订购热线: 4008-898-798

## **Applications**

# **Immunohistochemistry**

Predicted cell location: Cytoplasm Positive control: Human brain Recommended dilution: 25-100





The image on the left is immunohistochemistry of paraffin-embedded Human brain tissue using ml151149(SLC18A2 Antibody) at dilution 1/13, on the right is treated with synthetic peptide. (Original magnification: ×200)

## Western blotting

Predicted band size:55 kDa

Positive control:Human cervical cancer tissue

Recommended dilution: 500-2000

Gel: 10%SDS-PAGE

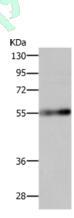
Lysate: 40 µg

Lane: Human cervical cancer tissue

Primary antibody: ml151149(SLC18A2 Antibody) at dilution 1/400

Secondary antibody: Goat anti rabbit IgG at 1/8000 dilution

Exposure time: 45 seconds



### **ELISA**

Recommended dilution: 2000-60000

联系电话: 4008-898-798, 021-61725725

联系QQ: 2881505695, 2881505696

邮箱: mlbio cn@yeah.net

网址: www.mlbio.cn