

订购热线: 4008-898-798

Anti-DPYSL4 antibody

Cat. No. Package Storage ml160205 25 μl/100 μl/200 μl -20°C, pH7.4 PBS, 0.05% NaN3, 40% Glycerol

Product overview Description Applications Immunogen Reactivity Content Host species Ig class Purification

Anti-DPYSL4 rabbit polyclonal antibody ELISA, WB, IHC Synthetic peptide of human DPYSL4 Human, Mouse, Rat 0.4 mg/ml Rabbit Immunogen-specific rabbit IgG Antigen affinity purification

Target informationSymbolDFull namediSynonymsCSwissprotC

DPYSL4 dihydropyrimidinase-like 4 CRMP3, DRP-4, ULIP4 O14531

Target Background

Collapsin response mediator protein 3 is an enzyme that in humans is encoded by the CRMP3 gene. It is necessary for signaling by class 3 semaphorins and subsequent remodeling of the cytoskeleton. And plays a role in axon guidance, neuronal growth cone collapse and cell migration. Homotetramer, and heterotetramer with CRMP1, DPYSL2, DPYSL3 or DPYSL5. Interacts with PLEXA1. Phosphorylated upon DNA damage, probably by ATM or ATR.

duce

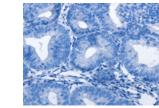


订购热线: 4008-898-798

Applications

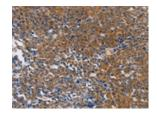
Immunohistochemistry

Predicted cell location: Cytoplasm Positive control: Human cervical cancer Recommended dilution: 25-100



The image on the left is immunohistochemistry of paraffin-embedded Human cervical cancer tissue using ml160205(DPYSL4 Antibody) at dilution 1/15, on the right is treated with synthetic peptide. (Original

Predicted cell location: Cytoplasm Positive control: Human ovarian cancer Recommended dilution: 25-100

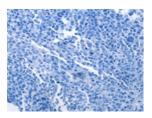


250 130 95

55

36.

28



The image on the left is immunohistochemistry of paraffin-embedded Human ovarian cancer tissue using ml160205(DPYSL4 Antibody) at dilution 1/15, on the right is treated with synthetic peptide. (Original magnification: ×200)

Western blotting

magnification: ×200)

Predicted band size:62 kDa Positive control:Human fetal brain tissue Recommended dilution: 500-1000

Gel: 8%SDS-PAGE Lysate: 30 µg Lane: Human fetal brain tissue .soo Primary antibody: ml160205(DPYSL4 Antibody) at dilution 1/500 Secondary antibody: Goat anti rabbit IgG at 1/8000 dilution Exposure time: 20 seconds

ELISA Recommended dilution: 1000-5000

联系电话: 4008-898-798, 021-61725725

联系QQ: 2881505695, 2881505696

- 邮箱: mlbio cn@yeah.net
- 网址: www.mlbio.cn