

Anti-CYP11B1 antibody

 Cat. No.
 ml122179

 Package
 25 μl/100 μl/200 μl

 Storage
 -20°C, pH7.4 PBS, 0.05% NaN3, 40% Glycerol

Anti-CYP11B1 rabbit polyclonal antibody
ELISA, IHC
Fusion protein of human CYP11B1
Human
0.4 mg/ml
Rabbit
Immunogen-specific rabbit IgG
Antigen affinity purification
CYP11B1
cytochrome P450, family 11, subfamily B, polypeptide 1
FHI; CPN1; CYP11B; P450C11

P15538

Target Background

Swissprot

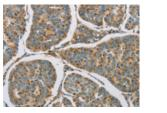
This gene encodes a member of the cytochrome P450 superfamily of enzymes. The cytochrome P450 proteins are monooxygenases which catalyze many reactions involved in drug metabolism and synthesis of cholesterol, steroids and other lipids. This protein localizes to the mitochondrial inner membrane and is involved in the conversion of progesterone to cortisol in the adrenal cortex. Mutations in this gene cause congenital adrenal hyperplasia due to 11-beta-hydroxylase deficiency. Transcript variants encoding different isoforms have been noted for this gene.

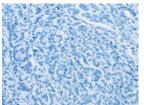


订购热线: 4008-898-798

Applications Immunohistochemistry

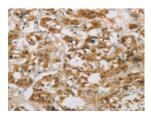
Predicted cell location: Cytoplasm Positive control: Human breast cancer Recommended dilution: 25-100

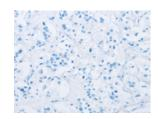




The image on the left is immunohistochemistry of paraffin-embedded Human breast cancer tissue using ml122179(CYP11B1 Antibody) at dilution 1/25, on the right is treated with fusion protein. (Original magnification: ×200)

Predicted cell location: Cytoplasm Positive control: Human thyroid cancer Recommended dilution: 25-100





The image on the left is immunohistochemistry of paraffin-embedded Human thyroid cancer tissue using ml122179(CYP11B1 Antibody) at dilution 1/25, on the right is treated with fusion protein. (Original magnification: ×200)

ELISA

Recommended dilution: 1000-2000

- 联系电话: 4008-898-798, 021-61725725
- 联系QQ: 2881505695,2881505696、
- 邮箱: mlbio_cn@yeah.net 网址: www.mlbio.cn