

订购热线: 4008-898-798

# Anti-RBL2 antibody

**Cat. No.** ml161357

**Package** 25 μl/100 μl/200 μl

**Storage** -20°C, pH7.4 PBS, 0.05% NaN3, 40% Glycerol

**Product overview** 

**Description** Anti-RBL2 rabbit polyclonal antibody

Applications ELISA, WB, IHC

Immunogen Synthetic peptide of human RBL2

Reactivity Human, Mouse, Rat

Content0.7 mg/mlHost speciesRabbit

Ig classImmunogen-specific rabbit IgGPurificationAntigen affinity purification

**Target information** 

Symbol RBL2

Full name retinoblastoma-like 2

Synonyms Rb2; P130 Swissprot Q08999

#### **Target Background**

Retinoblastoma-like protein 2 is a protein that in humans is encoded by the RBL2 gene. Key regulator of entry into cell division. Directly involved in heterochromatin formation by maintaining overall chromatin structure and, in particular, that of constitutive heterochromatin by stabilizing histone methylation. Recruits and targets histone methyltransferases SUV420H1 and SUV420H2, leading to epigenetic transcriptional repression. Controls histone H4 'Lys-20' trimethylation.

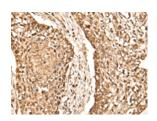


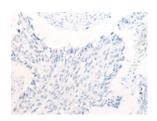
订购热线: 4008-898-798

## **Applications**


## **Immunohistochemistry**

Predicted cell location: Nucleus Positive control: Human lung cancer Recommended dilution: 30-150





The image on the left is immunohistochemistry of paraffin-embedded Human lung cancer tissue using ml161357(RBL2 Antibody) at dilution 1/40, on the right is treated with synthetic peptide. (Original magnification: ×200)



Predicted band size:128 kDa Positive control:Lncap cell Recommended dilution: 200-1000

Gel: 6%SDS-PAGE

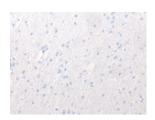
Lysate: 40 µg Lane: Lncap cell

elisakii producet Primary antibody: ml161357(RBL2 Antibody) at dilution 1/200 Secondary antibody: Goat anti rabbit IgG at 1/8000 dilution

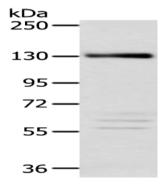
Exposure time: 4 minutes

Predicted cell location: Nucleus Positive control: Human brain Recommended dilution: 30-150





The image on the left is immunohistochemistry of paraffin-embedded Human brain tissue using ml161357(RBL2 Antibody) at dilution 1/40, on the right is treated with synthetic peptide. (Original magnification:



### **ELISA**

Recommended dilution: 5000-10000

联系电话: 4008-898-798, 021-61725725

联系QQ: 2881505695, 2881505696

邮箱: mlbio cn@yeah.net

网址: www.mlbio.cn