

订购热线: 4008-898-798

Anti-ATAD3A antibody

Cat. No.	ml224203
Package	25 μl/100 μl/200 μl
Storage	-20°C, pH7.4 PBS, 0.05% NaN3, 40% Glycerol
Product overview	
Description	Anti-ATAD3A rabbit polyclonal antibody
Applications	ELISA, WB, IHC
Immunogen	Fusion protein of human ATAD3A
Reactivity	Human, Mouse, Rat
Content	0.6 mg/ml
Host species	Rabbit
lg class	Immunogen-specific rabbit IgG
Purification	Antigen affinity purification
	Antigen affinity purification
Target information	oroc
Symbol	ATAD3A
Full name	ATPase family, AAA domain containing 3A
C	,000



Synonyms

Swissprot Q9NVI7

Target Background

ATAD3A and ATAD3B (MIM 612317) are mitochondrial membrane proteins that contribute to the stabilization of large mitochondrial DNA (mtDNA)-protein complexes called nucleoids (He et al., 2007 [PubMed 17210950]).



订购热线: 4008-898-798

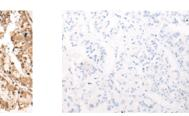
Applications

Immunohistochemistry

Predicted cell location: Cytoplasm and Nucleus

Positive control: Human liver cancer

Recommended dilution: 30-100



Good elisa kit producert

The image on the left is immunohistochemistry of paraffin-embedded Human liver cancer tissue using ml224203(ATAD3A Antibody) at dilution 1/40, on the right is treated with fusion protein. (Original magnification: ×200)

Western blotting

Predicted band size:71 kDa

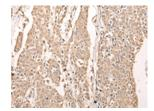
Positive control:A431 and Hela cell lysates

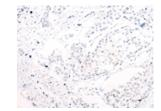
Recommended dilution: 500-2000

Predicted cell location: Cytoplasm and Nucleus

Positive control: Human prostate cancer

Recommended dilution: 30-100





The image on the left is immunohistochemistry of paraffin-embedded Human prostate cancer tissue using ml224203(ATAD3A Antibody) at dilution 1/40, on the right is treated with fusion protein. (Original magnification: ×200)



Gel: 8%SDS-PAGE	kDa	1	2
	250 —		
Lysate: 40 µg	130 —		
	95 —		
Lane 1-2: A431 and Hela cell lysates	72 —		
	55 —		
Primary antibody: ml224203(ATAD3A Antibody) at dilution 1/500			
	25		
Secondary antibody: Goat anti rabbit IgG at 1/8000 dilution	36 —		
	28 —		
Exposure time: 10 seconds			

ELISA

Recommended dilution: 5000-10000

联系电话: 4008-898-798,021-61725725

联系QQ: 2881505695, 2881505696

邮箱: mlbio_cn@yeah.net

网址: www.mlbio.cn