

订购热线: 4008-898-798

# Anti-FGF21 antibody

**Cat. No.** ml122363

Package 25  $\mu$ l/100  $\mu$ l/200  $\mu$ l

**Storage** -20°C, pH7.4 PBS, 0.05% NaN3, 40% Glycerol

**Product overview** 

**Description** Anti-FGF21 rabbit polyclonal antibody

**Applications** ELISA, IHC

**Immunogen** Fusion protein of human FGF21

ReactivityHuman, MouseContent0.5 mg/mlHost speciesRabbit

Ig classImmunogen-specific rabbit IgGPurificationAntigen affinity purification

**Target information** 

Symbol FGF21

**Full name** fibroblast growth factor 21

Synonyms

Swissprot Q9NSA1

### **Target Background**

The protein encoded by this gene is a member of the fibroblast growth factor (FGF) family. FGF family members possess broad mitogenic and cell survival activities and are involved in a variety of biological processes including embryonic development, cell growth, morphogenesis, tissue repair, tumor growth and invasion. The function of this growth factor has not yet been determined.

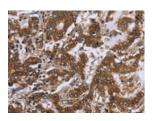


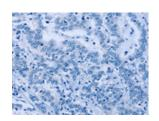
订购热线: 4008-898-798

### **Applications**

## **Immunohistochemistry**

Predicted cell location: Cytoplasm Positive control: Human liver cancer Recommended dilution: 25-100

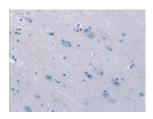




The image on the left is immunohistochemistry of paraffin-embedded Human liver cancer tissue using ml122363(FGF21 Antibody) at dilution 1/20, on the right is treated with fusion protein. (Original magnification: ×200)

Predicted cell location: Cytoplasm Positive control: Human brain Recommended dilution: 25-100





The image on the left is immunohistochemistry of paraffin-embedded Human brain tissue using ml122363(FGF21 Antibody) at dilution 1/20, on the right is treated with fusion protein. (Original magnification: ×200)

#### **ELISA**

Recommended dilution: 1000-2000

联系电话: 4008-898-798, 021-61725725

联系QQ: 2881505695, 2881505696

邮箱: mlbio\_cn@yeah.net 网址: www.mlbio.cn