

Anti-MTFP1 antibody

Cat. No.	ml222714
Package	25 μl/100 μl/200 μl
Storage	-20°C, pH7.4 PBS, 0.05% NaN3, 40% Glycerol
Product overview	
Description	Anti-MTFP1 rabbit polyclonal antibody
Applications	ELISA, WB, IHC
Immunogen	Fusion protein of human MTFP1
Reactivity	Human, Mouse
Content	0.2 mg/ml
Host species	Rabbit
lg class	Immunogen-specific rabbit IgG
Purification	Antigen affinity purification
	Anugen animy punication
Target information	oroc
Symbol	MTFP1
Full name	mitochondrial fission process 1
	0



Synonyms MTP18; HSPC242

Swissprot Q9UDX5

Target Background

MTP18 (mitochondrial 18 kDa protein), also known as HSPC242, is a 166 amino acid protein essential for cell viability. MTP18 may also have a role in maintaining the integrity of the mitochondrial network. Localized to the mitochonrion, expression of MTP18 is regulated by the PI 3-kinase pathway. Loss of function of MTP18 results in the release of cytochrome c, which subsequently activates the caspase cascade and leads to apoptosis.



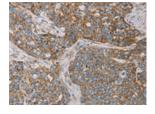
Applications

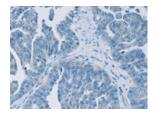
Immunohistochemistry

Predicted cell location: Cytoplasm

Positive control: Human cervical cancer

Recommended dilution: 25-100





The image on the left is immunohistochemistry of paraffin-embedded Human cervical cancer tissue using ml222714(MTFP1 Antibody) at dilution 1/20, on the right is treated with fusion protein. (Original magnification: ×200)

Western blotting

Predicted band size:18 kDa

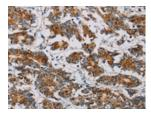
Positive control: Mouse kidney tissue and hela cells, mouse heart tissue

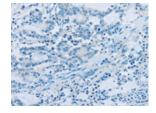
Good elisa Mit producer

Recommended dilution: 500-2000

Predicted cell location: Cytoplasm Positive control: Human colon cancer

Recommended dilution: 25-100





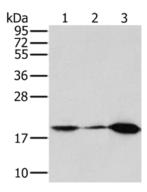
The image on the left is immunohistochemistry of paraffin-embedded Human colon cancer tissue using ml222714(MTFP1 Antibody) at dilution 1/20, on the right is treated with fusion protein. (Original magnification: ×200)



Gel: 10%SDS-PAGE

Lysate: 40 µg

Lane 1-3: Mouse kidney tissue, hela cells, mouse heart tissue Primary antibody: ml222714(MTFP1 Antibody) at dilution 1/200 Secondary antibody: Goat anti rabbit IgG at 1/8000 dilution Exposure time: 5 seconds



ELISA

Recommended dilution: 2000-5000

联系电话: 4008-898-798, 021-61725725

联系QQ: 2881505695, 2881505696

邮箱: mlbio_cn@yeah.net

网址: www.mlbio.cn