

# Anti-UPP2 antibody

**Cat. No.** ml262467

**Package** 25 μl/100 μl/200 μl

**Storage** -20°C, pH7.4 PBS, 0.05% NaN3, 40% Glycerol

**Product overview** 

**Description** Anti-UPP2 rabbit polyclonal antibody

Applications ELISA, WB, IHC

Immunogen Synthetic peptide of human UPP2

**Reactivity** Human, Mouse

Content 0.9 mg/ml

Host species Rabbit

Ig class Immunogen-specific rabbit IgG

Purification Antigen affinity purification

**Target information** 

Symbol UPP2

Full name uridine phosphorylase 2



**Synonyms** UP2; UPASE2; UDRPASE2

Swissprot O95045

## **Target Background**

Catalyzes the reversible phosphorylytic cleavage of uridine and deoxyuridine to uracil and ribose- or deoxyribose-1-phosphate. The produced molecules are then utilized as carbon and energy sources or in the rescue of pyrimidine bases for nucleotide synthesis. Shows substrate specificity and accept uridine, deoxyuridine, and thymidine as well as the two pyrimidine nucleoside analogs 5-fluorouridine and 5-fluoro-2(')-deoxyuridine as substrates.



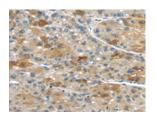
## **Applications**

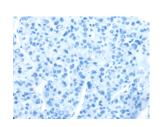
## Immunohistochemistry

Predicted cell location: Cytoplasm

Positive control: Human liver cancer

Recommended dilution: 30-150





Good elisakii produceri

The image on the left is immunohistochemistry of paraffin-embedded Human liver cancer tissue using ml262467(UPP2 Antibody) at dilution 1/35, on the right is treated with synthetic peptide. (Original magnification: ×200)

#### Western blotting

Predicted band size:36 kDa

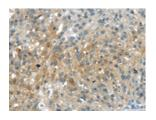
Positive control:Mouse kidney tissue

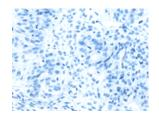
Recommended dilution: 200-1000

Predicted cell location: Cytoplasm

Positive control: Human breast cancer

Recommended dilution: 30-150





The image on the left is immunohistochemistry of paraffin-embedded Human breast cancer tissue using ml262467(UPP2 Antibody) at dilution 1/35, on the right is treated with synthetic peptide. (Original magnification: ×200)



Gel: 6%SDS-PAGE

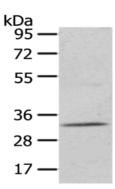
Lysate: 40 µg

Lane: Mouse kidney tissue

Primary antibody: ml262467(UPP2 Antibody) at dilution 1/400

Secondary antibody: Goat anti rabbit IgG at 1/8000 dilution

Exposure time: 40 seconds



#### **ELISA**

Recommended dilution: 1000-2000

联系电话: 4008-898-798, 021-61725725

联系QQ: 2881505695, 2881505696

邮箱: mlbio\_cn@yeah.net

网址: www.mlbio.cn