

# Anti-CLDND2 antibody

**Cat. No.** ml262687

Package 25  $\mu$ l/100  $\mu$ l/200  $\mu$ l

**Storage** -20°C, pH7.4 PBS, 0.05% NaN3, 40% Glycerol

**Product overview** 

**Description** Anti-CLDND2 rabbit polyclonal antibody

Applications ELISA, WB, IHC

Immunogen Synthetic peptide of human CLDND2

Reactivity Human, Mouse

Content 1.4 mg/ml

Host species Rabbit

Ig class Immunogen-specific rabbit IgG

Purification Antigen affinity purification

**Target information** 

Symbol CLDND2

Full name claudin domain containing 2



**Synonyms** 

Swissprot Q8NHS1

# **Target Background**

CLDND2 (claudin domain containing 2) is a 167 amino acid multi-pass membrane protein that belongs to the PMP-22/EMP/MP20 family and is encoded by a gene that maps to human chromosome 19q13.33. Consisting of around 63 million bases with over 1,400 genes, chromosome 19 makes up over 2% of human genomic DNA. Chromosome 19 includes a diversity of interesting genes and is recognized for having the greatest gene density of the human chromosomes.



#### **Applications**

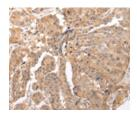
# **Immunohistochemistry**

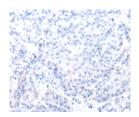
Predicted cell location: Cytoplasm and Cell

membrane

Positive control: Human breast cancer

Recommended dilution: 30-150





The image on the left is immunohistochemistry of paraffin-embedded Human breast cancer tissue using ml262687(CLDND2 Antibody) at dilution 1/45, on the right is treated with synthetic peptide. (Original magnification: ×200)

#### Western blotting

Predicted band size:18 kDa

Positive control:Hela, 293T, PC3 and TM4 cell

Recommended dilution: 500-2000



Gel: 12%SDS-PAGE

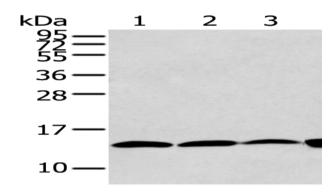
Lysate: 40 µg

Lane 1-4: Hela, 293T, PC3 and TM4 cell

Primary antibody: ml262687(CLDND2 Antibody) at dilution 1/400

Secondary antibody: Goat anti rabbit IgG at 1/8000 dilution

Exposure time: 30 seconds



### **ELISA**

Recommended dilution: 2000-5000

联系电话: 4008-898-798, 021-61725725

联系QQ: 2881505695, 2881505696

邮箱: mlbio\_cn@yeah.net

网址: www.mlbio.cn