

Anti-CMPK1 antibody

 Cat. No.
 ml124594

 Package
 25 μl/100 μl/200 μl

 Storage
 -20°C, pH7.4 PBS, 0.05% NaN3, 40% Glycerol

Product overview	
Description	Anti-CMPK1 rabbit polyclonal antibody
Applications	ELISA, IHC
Immunogen	Full length fusion protein
Reactivity	Human, Mouse, Rat
Content	0.7 mg/ml
Host species	Rabbit
lg class	Immunogen-specific rabbit IgG
Purification	Antigen affinity purification
Target information	
Symbol	CMPK1
Full name	cytidine/uridine monophosphate kinase 1

30000

cytidine/uridine monophosphate kinase 1 CK; CMK; UMK; CMPK; UMPK; UMP-CMPK P30085

Target Background

Synonyms Swissprot

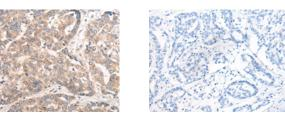
This gene encodes one of the enzymes required for cellular nucleic acid biosynthesis. This enzyme catalyzes the transfer of a phosphate group from ATP to CMP, UMP, or dCMP, to form the corresponding diphosphate nucleotide. Alternate splicing results in both coding and non-coding transcript variants.



订购热线: 4008-898-798

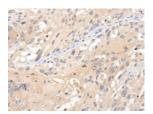
Applications Immunohistochemistry

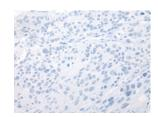
Predicted cell location: Cytoplasm or Nucleus Positive control: Human liver cancer Recommended dilution: 20-100



The image on the left is immunohistochemistry of paraffin-embedded Human liver cancer tissue using ml124594(CMPK1 Antibody) at dilution 1/20, on the right is treated with fusion protein. (Original magnification: ×200)

Predicted cell location: Cytoplasm or Nucleus Positive control: Human esophagus cancer Recommended dilution: 20-100





The image on the left is immunohistochemistry of paraffin-embedded Human esophagus cancer tissue using ml124594(CMPK1 Antibody) at dilution 1/20, on the right is treated with fusion protein. (Original magnification: ×200)

ELISA

Recommended dilution: 500-1000

- 联系电话: 4008-898-798, 021-61725725
- 联系QQ: 2881505695, 2881505696
- 邮箱: mlbio_cn@yeah.net 网址: www.mlbio.cn