

Anti-CHRNA5 antibody

Cat. No. ml262944

Package 25 μ l/100 μ l/200 μ l

Storage -20°C, pH7.4 PBS, 0.05% NaN3, 40% Glycerol

Product overview

Description Anti-CHRNA5 rabbit polyclonal antibody

Applications ELISA, WB, IHC

Immunogen Synthetic peptide of human CHRNA5

Reactivity Human, Mouse, Rat

Content 0.7 mg/ml

Host species Rabbit

Ig class Immunogen-specific rabbit IgG

Purification Antigen affinity purification

Target information

Symbol CHRNA5

Full name cholinergic receptor, nicotinic, alpha 5 (neuronal)



Synonyms LNCR2

Swissprot P30532

Target Background

The protein encoded by this gene is a nicotinic acetylcholine receptor subunit and a member of a superfamily of ligand-gated ion channels that mediate fast signal transmission at synapses. These receptors are thought to be heteropentamers composed of separate but similar subunits. Defects in this gene have been linked to susceptibility to lung cancer type 2 (LNCR2).



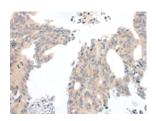
Applications

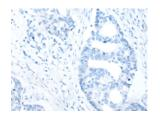
Immunohistochemistry

Predicted cell location: Cell membrane

Positive control: Human colorectal cancer

Recommended dilution: 25-100





Good elis akit producere

The image on the left is immunohistochemistry of paraffin-embedded Human colorectal cancer tissue using ml262944(CHRNA5 Antibody) at dilution 1/20, on the right is treated with synthetic peptide. (Original magnification: ×200)

Western blotting

Predicted band size:53 kDa

Positive control:Jurkat cell

Recommended dilution: 200-1000



Gel: 8%SDS-PAGE

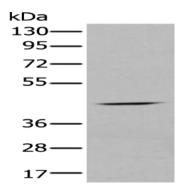
Lysate: 40 µg

Lane: Jurkat cell lysate

Primary antibody: ml262944(CHRNA5 Antibody) at dilution 1/300

Secondary antibody: Goat anti rabbit IgG at 1/8000 dilution

Exposure time: 1 minute



ELISA

Recommended dilution: 5000-10000

联系电话: 4008-898-798, 021-61725725

联系QQ: 2881505695, 2881505696

邮箱: mlbio_cn@yeah.net

网址: www.mlbio.cn